A&E Bath and Shower - Bathtubs

Model: BT-322-R



Product Dimensions

Length: 64.96Width: 31.5Height: 22.83Weight: 81.57

Shipping Dimensions

Length: 66.93Width: 33.46Height: 24.8Weight: 103.62

Bathtubs Specifications

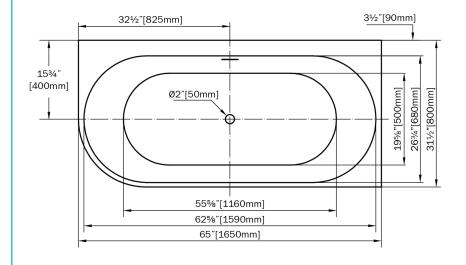
Finish: White High-gloss
Primary Material: Acrylic
Overflow Height: 14.76
Drain Location: Center
Shape: Rectangle
Capacity in Gallons: 51.5
Drain Finish: White

Bathtubs Specifications

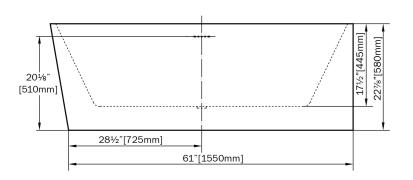
- Right-sided corner design
- Integrated overflow
- Center drain
- White drain cover
- Corner installation



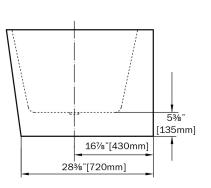
TOP VIEW - VUE DE DESSUS



FRONT VIEW - VUE DE FACE



SIDE VIEW - VUE DE CÔTÉ



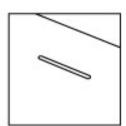
* Dimensions may vary +/- 1/4" (6mm) / Les dimensions peuvent varier de +/- 1/4" (6mm)



Pure acrylic construction reinforced by fiberglass Construction en acrylique renforcée de fibre de verre



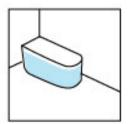
Pop-up drain included Drain pop-up inclus



Linear overflow Trop plein linéaire



cUPC Certified Certifié cUPC



Double wall installation Installation à mur duble



Adjustable feet Pieds ajustables

A&E Bath and Shower

1 888 232 2845 7300 Sherbrooke St. West, Montreal,QC,Canada, H4B 1R7